

150W Medical Power Supplies

FSP150M-K Series



FSP150M-K Series

FEATURES

- · Wide input range 80 to 264 VAC
- · No load power consumption less than 0.15W
- · Meet DoE Level VI and CoC EPS V5 Tier 2
- · With power factor adjustment circuit
- · Class II model meet IEC 60601-1-11 and IP54
- · Meet EN55011 \ FCC Class B and IEC60601-1-2
- · Operating altitude up to 5000 meters
- · 197.0 x 87.0 x 30.48mm dimension Low profile

SAFETY STANDARD APPROVAL







DESCRIPTION

The FSP150M-K series of AC/DC switching power supplies are for 150 watts of continuous output power. They are enclosed in a 94V-0 rated polycarbonate case with an IEC320/C14 (Class-I) inlet or IEC320/C8 (Class-II) inlet to mate with interchangeable cord for world-wide use. All models meet IEC60601-1-2 > EN55011 and FCC class B emission limits, and are designed for medical applications.

INPUT SPECIFICATIONS

Input voltage: 80-264 VAC Input frequency: 47-63 Hz

2 A (rms, Max) for 115 VAC Input current: 1 A (rms, Max) for 230 VAC

Earth leakage current: <200 µA @ 264 VAC, 63 Hz Touch current: <100 µA @ 264 VAC, 63 Hz

GENERAL SPECIFICATIONS

Switching frequency: 40-280 KHz Turn on time 3 Sec max.

Power factor: 0.98 Typical at 115 VAC Efficiency: Refer to rating chart Hold-up time: 20 ms minimum at 100 VAC Line regulation: ±0.5% maximum at full load

Inrush current: Within component spec and no damage to Adaptor, at

25°C cold start

4000 VAC from input to output (2 MOPP) Withstand voltage:

> 1780 VAC from input to ground (1 MOPP) 500 VAC from output to ground (Class-I)

MTBF: 100,000 hours at full load at 25°C ambient, calculated

per MIL-HDBK-217F

EMC Performance (IEC60601-1-2)

EN55011: Class B conducted, class B radiated FCC: Class B conducted, class B radiated VCCI: Class B conducted, class B radiated EN61000-3-2: Harmonic distortion, class A and D

EN61000-3-3: Line flicker

EN61000-4-2: ESD, ±15 KV air and ±8 KV contact Radiated immunity, 9-28 V/m FN61000-4-3: EN61000-4-4: Fast transient/burst, ±2 KV EN61000-4-5: Surge, ±1 KV diff., ±2 KV com. EN61000-4-6: Conducted immunity, 10 Vrms EN61000-4-8: Magnetic field immunity, 30 A/m

EN61000-4-11: Voltage dip immunity,

30% reduction for 500 ms 60% reduction for 100 ms >95% reduction for 20 ms

OUTPUT SPECIFICATIONS

Output voltage /current: See rating chart Maximum output power: See rating chart

Ripple and noise: 1% peak to peak maximum

Over voltage protection: Automatic recovery Short circuit protection: Automatic recovery

Over temperature protection: Latch off, by recycle input to reset

Temperature coefficient: ±0.04% /°C maximum

Maximum excursion of 4% or better on all Transient response:

models, recovering to 1% of final value within 500 us after a 25% step load

change

ENVIRONMENTAL SPECIFICATIONS

Operating temperature: -20°C to +60°C Operation altitude 5000 meters Storage temperature: -40°C to +85°C

Relative humidity: 5% to 95% non-condensing

Derating: Derate from 100% at +40°C linearly to

50% at +60°C

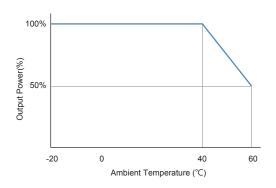
Ingress protection IP54

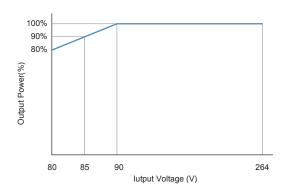


150W Medical Power Supplies

FSP150M-K Series

OUTPUT POWER DERATING CURVE





OUTPUT VOLTAGE/CURRENT RATING CHART

| Model ⁽¹⁾ | | Output | | | | | | Average Active |
|----------------------|-------------|--------|-----------------|-----------------|------|-------------------------------|---------------|---|
| Class I | Class II | V | Min. Current | Max. Current | Tol. | Ripple & Noise ⁽²⁾ | Max. Power | Efficiency (typical) @ 115 / 230 Vac |
| FSP150M-KBA | FSP150M-KBC | 19 V | 0 A | 7.90 A | ±5% | 190 mV | 150W | 89 /90% |
| FSP150M-KAA | FSP150M-KAC | 24 V | 0 A | 6.25 A | ±5% | 240 mV | 150W | 91 /92% |
| FSP150M-KEA | FSP150M-KEC | 36 V | 0 A | 4.17 A | ±5% | 360 mV | 150W | 91 /92% |
| FSP150M-KFA | FSP150M-KFC | 48 V | 0 A | 3.13 A | ±5% | 480 mV | 150W | 91 /92% |

NOTES:

^{1.} Class I models are equipped with IEC320/C14 inlet. Class II models are equipped with IEC320/C8 inlet.

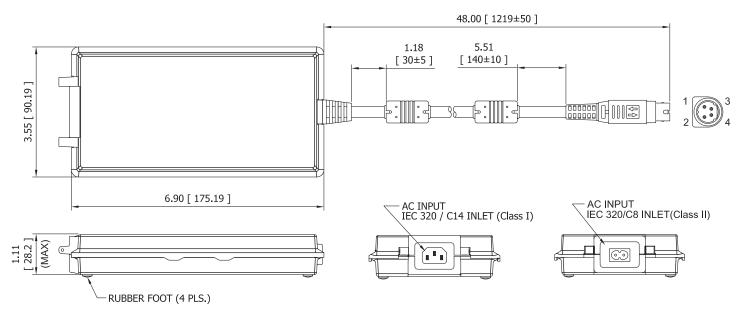
^{2.} Ripple and noise is maximum peak to peak voltage value measured at output within 20 MHz bandwidth, at rated line voltage and output load ranges, and with a 47 µF electrolytic capacitor in parallel with a 0.1 µF ceramic capacitor across the output.



150W Medical Power Supplies

FSP150M-K Series

MECHANICAL SPECIFICATIONS



NOTES:

- 1. Dimensions shown in inches [mm]
- 2. Tolerance 0.02 [0.5] maximum
- 3. Output connector is 4 pin plug without lock, mating with Kycon P/N KPJX-4S-S socket or equivalent.

CONNECTOR PIN CHART

| PIN No. | 2 | 2 | 3 | 4 |
|----------|-----------|-----|-----------|-----|
| Polarity | V1 Return | +V1 | V1 Return | +V1 |

Weight: 600 grams (1.326 lbs.) approx.

Color: Black