

# **320W PoE Power Supplies**

FSP320-2H35-A54H



# FSP320-2H35-A54H

#### **FEATURES**

- · Class-I design
- IEC 62368-1 safety compliance
- EN55032 class B conducted emission
- Isolated between 12V and 54V
- Isolated between Protected Earth and Return
- Form factor 3" x 5"

#### SAFETY STANDARD APPROVAL



#### **DESCRIPTION**

This AC-DC switching power supplies in a package of 127 x 76.2 x 31.6 mm (above PCB) is a Class-I (with Protection Earth) safety construction and isolated dual outputs 54V & 12V PSU that suitable for PoE Switch and Networking application. This PSU is capable of delivering 320 watts continuous power at 7 CFM forced air cooling or 150 watts continuous power at convection cooling and 50°C operation temperature.

### **INPUT SPECIFICATIONS**

Input voltage: 90 to 264 VAC Input frequency: 47-63 Hz

Input current: ≤ 4.2 A (rms) for 115 VAC

≤ 2.1 A (rms) for 230 VAC
Earth leakage current: ≤ 3 mA @ 264VAC, 63Hz
Touch current: ≤ 250 µA @ 264VAC, 63Hz

# **OUTPUT SPECIFICATIONS**

Output voltage/current: See rating chart.

Total output power: 320 watts maximum

Ripple and noise: 1% peak to peak maximum

Protection:

OVP Latch off
OCP & Shorted Auto recovery

OTP Auto recovery
Temperature coefficient: All outputs ±0.04% /°C maximum

Transient response: Maximum excursion of 4% or better on all models, recovering to 1% of final value

within 500 us after a 25% step load

change

# **ENVIRONMENTAL SPECIFICATIONS**

Operating temperature:  $-20^{\circ}\text{C}$  to  $+70^{\circ}\text{C}$ Storage temperature:  $-40^{\circ}\text{C}$  to  $+85^{\circ}\text{C}$ 

Relative humidity: 5% to 95% non-condensing

Derating: Derate from 100% at +50°C linearly to 50% at +70°C, applicable to convection and forced-air cooling conditions.

### **GENERAL SPECIFICATIONS**

Fuse protection T6.3AL, 250Vac

Power factor: 0.95 mini. @ 115VAC & 100% load

0.98 mini. @ 230VAC & 100% load

Efficiency: Refer to rating table

Turn-On Delay Time: ≤ 1.5 sec

Hold-up time: 10 mS mini. @ 115VAC & 230VAC, 100% load

Line regulation: ±0.2% maximum at full load

Inrush current: No damage to PSU @ 115VAC & 230VAC, 25°C & cold start

Withstand voltage: 3000 VAC from input to output

1500 VAC from input to ground 1500 VAC from output to ground

Isolation resistance: Input to output 100M ohm @ 500Vdc

MTBF: 350,000 hours mini. at full load, 25°C ambient temperature,

calculated per Telcordia SR-332

EMC Performance (IEC60601-1-2)

EN 55032: Class B conducted,

EN61000-3-2: Harmonic distortion, Class D

EN61000-3-3: Line flicker

EN61000-4-2: ESD, ±8 KV air and ±4 KV contact EN61000-4-3: Radiated immunity, 3 V/m EN61000-4-4: Fast transient/burst, ±1 KV EN61000-4-5: Surge, ±2 KV diff., ±4 KV com.

EN61000-4-6: Conducted immunity, 3 Vrms Magnetic

EN61000-4-8: Field immunity, 1 A/m

EN61000-4-11: Voltage dip immunity @ 230Vac, 50Hz

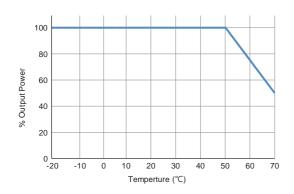
100% reduction for 10 ms, criteria A 30% reduction for 500 ms, criteria A 100% reduction for 5000 ms, criteria B

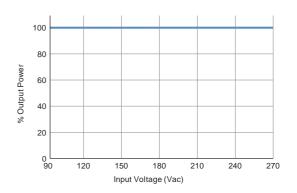


# **320W PoE Power Supplies**

FSP320-2H35-A54H

### **OUTPUT POWER DERATING CURVE**





### **OUTPUT VOLTAGE/CURRENT RATING CHART**

Model		Efficiency					
	Voltage	Min. Load	Max. Load (1)	Tolerance	Ripple & Noise (2)	Power (1)	(typical) @ 115 / 230 VAC
FSP320-2H35-A54H	54 V	0 A	4.07 A	±3 %	400 mV	220 W	90 / 93%
	12 V	0 A	8.34 A	±3 %	250 mV	100 W	

### NOTES:

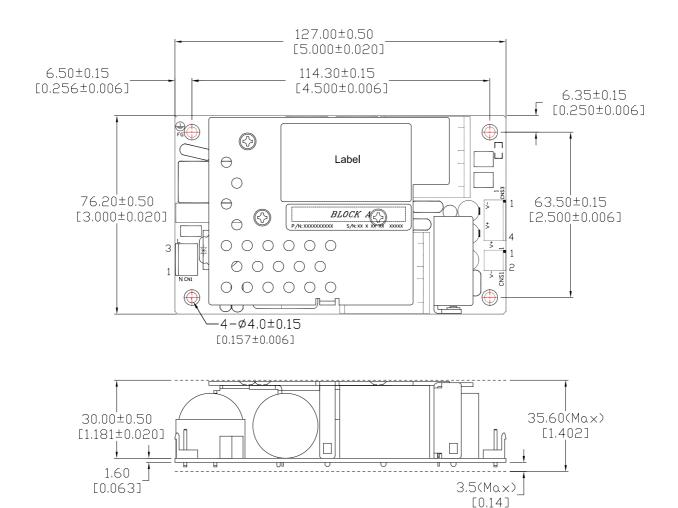
- 1. Forced air 7 CFM to be provide by user.
- 2. Ripple and noise is maximum peak to peak voltage value measured at output within 20 MHz bandwidth, at rated line voltage and output load ranges, and with a 10 µFtantalum (or electrolytic) capacitor in parallel with a 0.1 µFceramic capacitor across the output.



# **320W PoE Power Supplies**

FSP320-2H35-A54H

### **MECHANICAL SPECIFICATIONS**



### CONNECTOR PIN CHART

CONNECTOR	CN1			CNS1		CNS3	
PIN NO.	1	2	3	1	2	1, 2	3, 4
OUTPUT	Neutral		Line	+54V	+54V_Return	+12V_Return	+12V

- 1. Dimensions shown in mm
- 2. Connector CN1: JWT A3963WV2-3P-D or equivalent.
- 3. Connector CNS1: JWT A3963WV2-2P or equivalent.
- 4. Connector CNS3: JWT A3963WV2-4Por equivalent.
- 5. To ensure compliance with level B emissions, connect the four PCB mounting holes with metallic standoffs to the chassis.

## Weight: 378 grams (0.833 lbs.) approx.